Research Institute

Publication name

October 20, 2022 Marketing material



Making sense of carbon price forecasting

The predictive power of commodity analysts and forward curves



Michael Lewis, Head of Research ESG

IN A NUTSHELL -

- Over the past few years, carbon markets have captured increasing attention. This has been accompanied by a number of investable products emerging. Even so investors remain confused as to what lies ahead. We exmaine price fundamentals in this paper, which complements our carbon research published earlier this year¹.
- There are already around 100 countries identifying carbon pricing schemes as a central pillar of their net zero strategy². As a result, understanding the pathway for regional and global carbon pricing has become more important than ever
- In addition, as an increasing number of corporates are also stress-testing an internal carbon price, and in some instances using this carbon price in business decisionmaking, providing forward guidance to carbon pricing is becoming increasingly warranted
- When it comes to price forecasting, we find that those commodities with higher levels of volatility, such as European carbon prices, have significantly higher associated forecasting errors. According to our calculations, if the consensus analyst forecasting error over the past decade persists into next year, it implies an average EU carbon price of €97/tonne, compared to today's current spot price³ of €68/tonne
- When it comes to the track record of commodity analysts versus the respective forward curve as a predictor of the coming 12-month price, our work finds commodity forwards typically outperform the consensus analyst in the accuracy of their predictions, although mercifully for the analyst community by only a small margin
- We are long-term bullish for European carbon prices reflecting fuel switching trends in the short-term and strong supply-side fundamentals over the long-term. However, a more dramatic downturn in industrial activity in Europe and an accompanying spike in risk aversion naturally pose downside risks
- We also believe that the sell-off in global bond yields may have an impact as carbon prices are the net present value of future environmental liabilities discounted in today's value. However, rising inflation ought to have a neutralising effect as it affects both sides of the equation (numerator and denominator), unlike a nominal bond.⁴

The brand DWS represents DWS Group GmbH & Co. KGaA and any of its subsidiaries, such as DWS Distributors, Inc., which offers investment products, or DWS Investment Management Americas, Inc. and RREEF America L.L.C., which offer advisory services. There may be references in this document which do not yet reflect the DWS Brand.

Please note certain information in this presentation constitutes forward-looking statements. Due to various risks, uncertainties and assumptions made in our analysis, actual events or results or the actual performance of the markets covered by this presentation report may differ materially from those described. The information herein reflects our current views only, is subject to change, and is not intended to be promissory or relied upon by the reader. There can be no certainty that events will turn out as we have opined herein.

For Professional Clients (MiFID Directive 2014/65/EU Annex II) only. For Qualified Investors (Art. 10 Para. 3 of the Swiss Federal Collective Investment Schemes Act (CISA)). For Qualified Clients (Israeli Regulation of Investment Advice, Investment Marketing and Portfolio Management Law 5755-1995). Outside the U.S. for Institutional investors only. In the United States and Canada, for institutional client and registered representative use only. Not for retail distribution. Further distribution of this material is strictly prohibited. In Australia and New Zealand: For Wholesale Investors only. For Asia For institutional investors only. *For investors in Bermuda: This is not an offering of securities or interests in any product. Such securities may be offered or sold in Bermuda only in compliance with the provisions of the Investment Business Act of 2003 of Bermuda which regulates the sale of securities in Bermuda.

¹ DWS Research Institute (February 2022). Carbon pricing and carbon allowances; Carbon markets: the why, what & where

 $^{^{\}rm 2}\,\mbox{World}$ Bank (May 2021). State and Trends of Carbon Pricing 2021

³ Bloomberg Finance LP as of October 18, 2022

⁴ In an upcoming research paper, we will explore the fundamentals of carbon prices from the perspective of the carbon budget, emission costs and discount rates

1 / Analyst forecasting errors

It's all about the vol

Not all commodities are equal when it comes to price forecasting. Figure 1 compares commodity volatility on the one hand with the average absolute analyst forecasting error for various commodities over the past decade. To calculate the forecasting error, we take the consensus forecast for each commodity at the start of the year and compare it with the final price outturn. The chart shows a clear positive correction: namely, the higher the volatility, the larger the analyst forecasting error for that commodity.

This work suggests that you can have a relatively high degree of confidence when it comes to the year ahead price forecast for gold and copper since price forecasts typically only diverge from the final outturn by no more than 10%. But when it comes to energy commodities, you need to take price forecasts with a heavy pinch of salt. Our analysis shows that commodities within the energy complex such as Brent crude oil and US natural gas have higher levels of volatility which are associated with large forecasting errors particularly compared to base and precious metals. A large part of this volatility divergence can be explained by the variation of consumption-to-inventory ratios across the commodity spectrum, which are typically lower for metals and higher for energy commodities.

When it comes to commodities within the energy complex, one commodity stands out, EU carbon prices. These have historically been the most challenging with an average absolute forecasting errors of 35%, or more than three times that of gold. Also noticeable is how the size of the forecasting errors over the past decade has been rising significantly and specifically from 2018 onwards as carbon prices have found a possible new and higher price plane.

Assuming the consensus price forecast for next year does not change between now and year end, and that the historical forecasting error between 2010 and 2021 persists into next year, it would imply an average 2023 EU carbon price forecast of €97/tonne (€71.6 x 1.35) or c.45% above the current spot price.

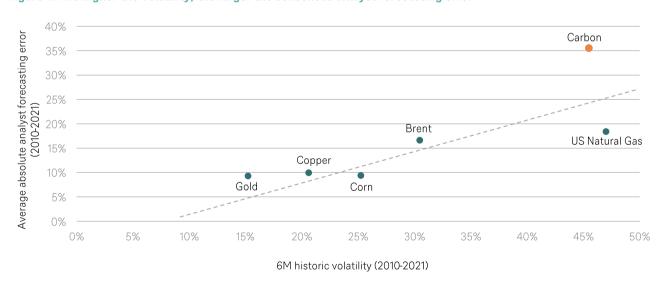


Figure 1: The higher the volatility, the larger the consensus analyst forecasting error

Source: DWS Research Institute, Bloomberg Finance L.P (October 2022). We take the Bloomberg median commodity forecast for each commodity at the start of the year and compare with the final outturn. We then calculate the average absolute forecasting error

2 / Forwards versus analysts

Track records compared

To get a sense of how the track record of the commodity analyst community compares to financial markets, we compare how well analysts perform versus commodity forward curves. We calculate the forecasting error of the forwards by examining the calendar forward for each respective commodity at the start of each year and compare it with the final price outturn.

Similar to the results from analyst forecasting errors, the forward curves show a tendency to register an increasing forecasting error of the forwards in line with the level of the volatility, Figure 2. In addition, European carbon prices are at the top of the forecasting error naughty list. Also telling is that the forecasting error of the forwards is lower than the consensus analyst across all commodities. This might suggest that when it comes to commodity price forecasting, it might be wise to play more respect to the forwards than the analyst community.

Assuming the current 2023 calendar forward price remains unchanged between now and year end, and that the historical forecasting error between 2010 and 2021 persisted into next year, it would imply an average 2023 EU carbon price forecast of €97/tonne (€72.8 2023 cal' forward x 1.33).

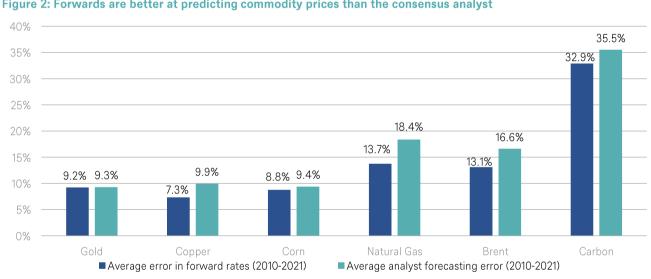


Figure 2: Forwards are better at predicting commodity prices than the consensus analyst

Source: DWS Research Institute, Bloomberg Finance L.P (October 2022). We plot the average analyst forecasting error with the calendar forward at the start of the year and compare

3 / Carbon market drivers

Multiple factors at play

Figure 3 provides what we see as the key drivers of European carbon prices. We view the general economy and the risk-off environment as potentially the two most bearish factors for carbon prices over the coming year.

Figure 3: Key drivers of European carbon prices

Category	Driver	12M Signal	Comment
Fundamentals	General economy	-1	Economic activity across Europe is slowing down and we view a further slowdown in industrial activity as the main risk reversing the strength in carbon prices witnessed over the past two years
	Policy	+1	Phase 4 of the EU ETS started in 2021 with a further tightening in the supply of allowances. This reflects the EU's more ambitious targets to cut emissions by at least 55% from 1990 levels by 2030. We see this as providing a bullish backdrop for carbon prices
	Risk on/off	-1	Geopolitical tensions have had a negative impact on the performance of equities and risk-on assets. If this persists, then the contagion risk is likely to weigh on carbon prices
	Fuel switching	+1	The reduction in natural gas supplies from Russian is pushing more countries, such as Germany and the Netherlands, to allow the shortfall to be filled through coal-fired powered generation. This should help to underpin the demand for EU ETS as emitters require additional permits to pollute. Extreme cold this winter may drive greater coal use and so upside carbon price risk
	Market Stability Reserve (MSR)	0	The Market Stability Reserve (MSR), a mechanism to curb oversupply, removed significant EUAs from auctions between September 2020 and August 2022. However, the Russian crisis has temporarily altered the outlook in response to the RePowerEU plan which means the MSR being used to fund climate objectives
	RePowerEU	-1	As part of the RePowerEU strategy to reduce the region's dependency on Russian fossil fuel imports, and raise €20 billion in climate funds, the European Commission plans to sell allowances from the Market Stability Reserve out to 2026. This is potentially bearish for the price of EUAs
	Industrial activity	+1	Industrial decarbonization refers to hard to abate emissions. These emissions need to be compensated by removal of carbon from the atmosphere over the long term. According to the IEA, the required CO2 price for carbon capture in processes such as cement production and power generation are in excess of €100/tonne and would call for even higher carbon prices
Technicals	Liquidity and volatility	0	With fluid European growth expectations, as well as volatility in the gas market, these may reduce volumes from the carbon market. Overall market liquidity remains low for front-year futures, and this may present "gap-risk" for carbon prices
Net outcome		+1	We expect the carbon supply situation to remain tight which should be supportive of prices. Escalated gas prices should remain a demand driver for EUAs on the back of incremental coal supply turning viable. However, the risk of a more pronounced downturn in industrial demand as the main risk to the bullish outlook into next year

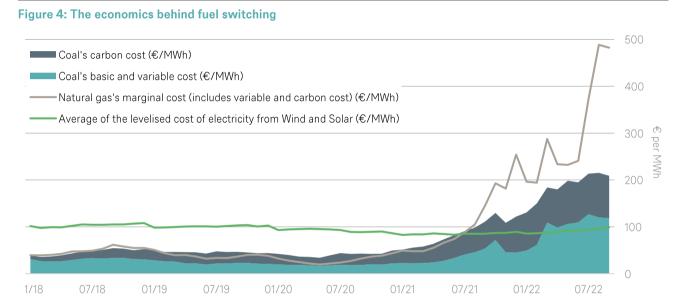
Source: DWS Research Institute, Bloomberg L.P. BNEF (October 2022), Factors are not weighted equally

For Institutional investors and Professional investors

October 2022 – For Qualified Investors (Art. 10 Para. 3 of the Swiss Federal Collective Investment Schemes Act (CISA). For Professional Clients (MiFID Directive 2014/65/EU Annex II) only. For Institutional investors only. Further distribution of this material is strictly prohibited. Australia and New Zealand: For Wholesale Investors only

In contrast, two bullish factors for European carbon prices are, in our view, fuel switching and supply trends in the European carbon market. When it comes to fuel switching, Figure 4 examines the various feedstocks for power generation, namely coal and natural gas. The most dramatic change in pricing over the past year has been in natural gas following the Russian invasion of Ukraine. This has meant that the tendency for natural gas to displace coal before 2021 has been reversed meaning it is more competitive to switch to coal for power generating purposes.

With Germany, the Netherlands, Austria and some other European countries now permitting coal burning for power generation⁵, this is increasing the demand for EU carbon permits, and so providing upside momentum for European carbon prices. Just as the summer drought in Europe has hit hydro- and nuclear-power generation capacity, colder weather this winter could lead to even greater demand for coal burning and consequently strong demand for carbon allowances.



Source: DWS Research Institute, TransitionZero, Bloomberg Finance L.P (chart covers period between January 2018 to August 2022)
Marginal costs for natural gas and coal includes variable operating and maintenance cost, in addition to the carbon cost associated with both fuels. Levelised cost of electricity of renewables include the discounted lifetime cost of building and operating a generation asset, expressed as a cost per unit of electricity generated

Another important driver of European carbon prices originates from more ambitious carbon emission reduction targets announced by the European Commission⁶. The so-called "Fit for 55" calls for a 55% reduction in carbon emissions by 2030 compared to 1990, and versus a previous reduction target of 40%. This also included plans to widen the coverage of the carbon trading scheme to include the buildings and road transport sectors⁷.

⁵ Bloomberg Finance LP (June 2022). Dutch are reviving coal power amid Russian gas squeeze

⁶ European Commission (July 2021). European Green Deal: Commission proposes transformation of EU economy and society to meet climate ambitions

⁷ European Commission (July 2021). Questions and answers – Emissions Trading – Putting a price on carbon

For Institutional investors and Professional investors

4 / Carbon market price outlook

Beware the consensus view

When it comes to the analyst outlook for the EU carbon price in the coming year and beyond, we find there is a significant divergence of opinion among the commodity analyst community for the year ahead. However, in more distant years, this divergence between the most bullish and most bearish analyst narrows dramatically.

When it comes to the short-term price outlook, this divergence is welcome since one needs to be wary when price forecasts are clustered in a tight range as market prices have a habit of typically frustrating the consensus view. Rather, what exists today, is wide dispersion of views which typically suggests that market positioning is not biased all in one direction. That being said, more worrying is the clustering of the small number of analysts including DWS for the 2030 EU carbon price forecast. Market pricing typically frustrates the consensus view, and in the event of more aggressive climate policies over the coming years, this might suggest that carbon prices are likely to surpass even the most bullish forecasts by the end of this decade.

The other observation from Figure 5 is that there is a decreasing number of analysts making price forecasts beyond the 12-month horizon. We believe this is a reflection of an under-developed market when it comes to long-term price forecasting. We expect this to change over time as the focus and importance of European and global carbon markets grows.



Contributor

Jay Joshi

Research House

Important information – EMEA, APAC & LATAM

DWS is the brand name of DWS Group GmbH & Co. KGaA and its subsidiaries under which they do business. The DWS legal entities offering products or services are specified in the relevant documentation. DWS, through DWS Group GmbH & Co. KGaA, its affiliated companies and its officers and employees (collectively "DWS") are communicating this document in good faith and on the following basis.

This document is for information/discussion purposes only and does not constitute an offer, recommendation or solicitation to conclude a transaction and should not be treated as

This document is intended to be a marketing communication, not a financial analysis. Accordingly, it may not comply with legal obligations requiring the impartiality of financial analysis or prohibiting trading prior to the publication of a financial analysis

This document contains forward looking statements. Forward looking statements include, but are not limited to assumptions, estimates, projections, opinions, models and hypothetical performance analysis. No representation or warranty is made by DWS as to the reasonableness or completeness of such forward looking statements. Past performance is no guarantee of future results.

The information contained in this document is obtained from sources believed to be reliable. DWS does not guarantee the accuracy, completeness or fairness of such information. All third party data is copyrighted by and proprietary to the provider. DWS has no obligation to update, modify or amend this document or to otherwise notify the recipient in the event that any matter stated herein, or any opinion, projection, forecast or estimate set forth herein, changes or subsequently becomes inaccurate.

Investments are subject to various risks. Detailed information on risks is contained in the relevant offering documents

No liability for any error or omission is accepted by DWS. Opinions and estimates may be changed without notice and involve a number of assumptions which may not prove valid.

DWS does not give taxation or legal advice

This document may not be reproduced or circulated without DWS's written authority.

This document is not directed to, or intended for distribution to or use by, any person or entity who is a citizen or resident of or located in any locality, state, country or other jurisdiction, including the United States, where such distribution, publication, availability or use would be contrary to law or regulation or which would subject DWS to any registration or Illication relationships requirement within such jurisdiction not currently met within such jurisdiction. Persons into whose possession this document may come are required to inform themselves of, and to

For institutional / professional investors in Taiwan:
This document is distributed to professional investors only and not others, Investing involves risk. The value of an investment and the income from it will fluctuate and investors may not get back the principal invested. Past performance is not indicative of future performance. This is a marketing communication. It is for informational purposes only. This document does not constitute investment advice or a recommendation to buy, sell or hold any security and shall not be deemed an offer to sell or a solicitation of an offer to buy any security. The views and opinions expressed herein, which are subject to change without notice, are those of the issuer or its affiliated companies at the time of publication. Certain data used are derived from various sources believed to be reliable, but the accuracy or completeness of the data is not guaranteed and no liability is assumed for any direct or consequential losses arising from their use. The duplication, publication, extraction or transmission of the contents, irrespective of the form, is not permitted.

Issued in the UK by DWS Investments UK Limited which is authorised and regulated in the UK by the Financial Conduct Authority. © 2022 DWS Investments UK Limited

In Hong Kong, this document is issued by DWS Investments Hong Kong Limited. The content of this document has not been reviewed by the Securities and Futures Commission. © 2022 DWS Investments Hong Kong Limited

In Singapore, this document is issued by DWS Investments Singapore Limited. The content of this document has not been reviewed by the Monetary Authority of Singapore. © 2022 DWS Investments Singapore Limited

In Australia, this document is issued by DWS Investments Australia Limited (ABN: 52 074 599 401) (AFSL 499640). The content of this document has not been reviewed by the Australian Securities and Investments Commission

© 2022 DWS Investments Australia Limited

as of 10/19/22: 092583 1 (10/2022)

Important information – North America

The brand DWS represents DWS Group GmbH & Co. KGaA and any of its subsidiaries, such as DWS Distributors, Inc., which offers investment products, or DWS Investment Management Americas Inc. and RREEF America L.L.C., which offer advisory services.

This document has been prepared without consideration of the investment needs, objectives or financial circumstances of any investor. Before making an investment decision, investors need to consider, with or without the assistance of an investment adviser, whether the investments and strategies described or provided by DWS, are appropriate, in light of their particular investment needs, objectives and financial circumstances. Furthermore, this document is for information/discussion purposes only and does not and is not intended to constitute an offer, recommendation or solicitation to conclude a transaction or the basis for any contract to purchase or sell any security, or other instrument, or for DWS to enter into or arrange any type of transaction as a consequence of any information contained herein and should not be treated as giving investment advice. DWS, including its subsidiaries and affiliates, does not provide legal, tax or accounting advice. This communication was prepared solely in connection with the promotion or marketing, to the extent permitted by applicable law, of the transaction or matter addressed herein, and was not intended or written to be used, and cannot be relied upon, by any taxpayer for the purposes of avoiding any U.S. federal tax penalties. The recipient of this communication should seek advice from an independent tax advisor regarding any tax matters addressed herein based on its particular circumstances. Investments with DWS are not guaranteed, unless specified. Although information in this document has been obtained from sources believed to be reliable, we do not guarantee its accuracy, completeness or fairness, and it should not be relied upon as such. All opinions and estimates herein, including forecast returns, reflect our judgment on the date of this report, are subject to change without notice and involve a number of assumptions which may not prove valid.

Investments are subject to various risks, including market fluctuations, regulatory change, counterparty risk, possible delays in repayment and loss of income and principal invested. The value of investments can fall as well as rise and you may not recover the amount originally invested at any point in time. Furthermore, substantial fluctuations of the value of the investment are possible even over short periods of time. Further, investment in international markets can be affected by a host of factors, including political or social conditions, diplomatic relations, limitations or removal of funds or assets or imposition of (or change in) exchange control or tax regulations in such markets. Additionally, investments denominated in an alternative currency will be subject to currency risk, changes in exchange rates which may have an adverse effect on the value, price or income of the investment. This document does not identify all the risks (direct and indirect) or other considerations which might be material to you when entering into a transaction. The terms of an investment may be exclusively subject to the detailed provisions, including risk considerations, contained in the Offering Documents. When making an investment decision, you should rely on the final documentation relating to the investment and not the summary contained in this document.

This publication contains forward looking statements. Forward looking statements include, but are not limited to assumptions, estimates, projections, opinions, models and hypothetical performance analysis. The forward looking statements expressed constitute the author's judgment as of the date of this material. Forward looking statements involve significant elements of subjective judgments and analyses and changes thereto and/or consideration of different or additional factors could have a material impact on the results indicated. Therefore, actual results may vary, perhaps materially, from the results contained herein. No representation or warranty is made by DWS as to the reasonableness or completeness of such forward looking statements or to any other financial information contained herein. We assume no responsibility to advise the recipients of this document with regard to changes in our views.

For Institutional investors and Professional investors

October 2022 - For Qualified Investors (Art. 10 Para. 3 of the Swiss Federal Collective Investment Schemes Act (CISA). For Professional Clients (MiFID Directive 2014/65/EU Annex II) only. For Institutional investors only. Further distribution of this material is strictly prohibited. Australia and New Zealand: For Wholesale Investors only

No assurance can be given that any investment described herein would yield favorable investment results or that the investment objectives will be achieved. Any securities or financial instruments presented herein are not insured by the Federal Deposit Insurance Corporation ("FDIC") unless specifically noted, and are not guaranteed by or obligations of DWS or its affiliates. We or our affiliates or persons associated with us may act upon or use material in this report prior to publication. DB may engage in transactions in a manner inconsistent with the views discussed herein. Opinions expressed herein may differ from the opinions expressed by departments or other divisions or affiliates of DWS. This document may not be reproduced or circulated without our written authority. The manner of circulation and distribution of this document may be restricted by law or regulation in certain countries. This document is not directed to, or intended for distribution to or use by, any person or entity who is a citizen or resident of or located in any locality, state, country or other jurisdiction, including the United States, where such distribution, publication, availability or use would be contrary to law or regulation or which would subject DWS to any registration or licensing requirement within such jurisdiction. Persons into whose possession this document may come are required to inform themselves of, and to observe, such restrictions.

Past performance is no guarantee of future results; nothing contained herein shall constitute any representation or warranty as to future performance. Further information is available upon investor's request. All third party data (such as MSCI, S&P & Bloomberg) are copyrighted by and proprietary to the provider.

For Investors in Canada: No securities commission or similar authority in Canada has reviewed or in any way passed upon this document or the merits of the securities described herein and any representation to the contrary is an offence. This document is intended for discussion purposes only and does not create any legally binding obligations on the part of DWS Group. Without limitation, this document does not constitute an offer, an invitation to offer or a recommendation to enter into any transaction. When making an investment decision, you should rely solely on the final documentation relating to the transaction you are considering, and not the [document – may need to identify] contained herein. DWS Group is not acting as your financial adviser or in any other fiduciary capacity with respect to any transaction presented to you. Any transaction(s) or products(s) mentioned herein may not be appropriate for all investors and before entering into any transaction you should take steps to ensure that you fully understand such transaction(s) and have made an independent assessment of the appropriateness of the transaction(s) in the light of your own objectives and circumstances, including the possible risks and benefits of entering into such transaction. You should also consider seeking advice from your own advisers in making this assessment. If you decide to enter into a transaction with DWS Group you do so in reliance on your own judgment. The information contained in this document is based on material we believe to be reliable; however, we do not represent that it is accurate, current, complete, or error free. Assumptions, estimates and opinions contained in this document constitute our judgment as of the date of the document and are subject to change without notice. Any projections are based on a number of assumptions as to market conditions and there can be no guarantee that any projected results will be achieved. Past performance is not a guarantee of future results. The distribution of this document and avail

For investors in Bermuda: This is not an offering of securities or interests in any product. Such securities may be offered or sold in Bermuda only in compliance with the provisions of the Investment Business Act of 2003 of Bermuda which regulates the sale of securities in Bermuda. Additionally, non-Bermudian persons (including companies) may not carry on or engage in any trade or business in Bermuda unless such persons are permitted to do so under applicable Bermuda legislation.

© 2022 DWS Investment GmbH, Mainzer Landstraße 11-17, 60329 Frankfurt am Main, Germany All rights reserved.

as of 10/19/22; 092583 1 (10/2022)

For Institutional investors and Professional investors